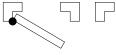
Thunderbolt Front Entrance Door Lock

5-Point Locking system with double deadbolts

The Winkhaus security locking system ThunderBolt unites high security with extremely easy installation. Timber Front doors will all close firmly and securely thanks to the angled shape of the twin deadbolts. The two twin deadbolts are bevelled on both sides; this means that when the twin deadbolt is inserted, the door is drawn into the frame. Solid and tight sealing, Radius one piece keep or separate keeps. The latch strike is handed so please refer to handing details. The easy-to-fit Winkhaus Thunderbolt locking system has been especially designed with increased tolerances for Joineries.

- Twin Dead Bolts avoiding hook catching remedial issues
- Fully adjustable keeps
- Individual or one piece keep
- 20mm Face plate and 45mm backset, 35mm available
- Tested to PAS24

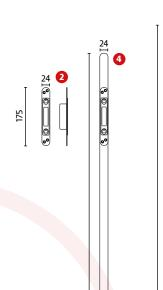
LEFT-HAND SYSTEM RIGHT-HAND SYSTEM

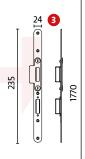


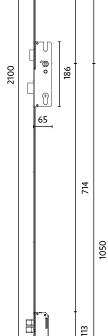




TECHNICAL DETAILS







13

663

LOCK COMPONENTS

REF	PART NO.	DESCRIPTION	QUANTITY
Master Lock			
1	WK45TD1	45mm B/S Twin Deadbolt 20mm F/P Size 1	1
Keeps			
2	WK-TWIN -DK	Twin Dead Adjustable Keep	2
3	WK-C -54-LH	Centre Latch Deadbolt Keep Left Hand 54mm	1
3	WK-CK -54-RH	Centre Latch Deadbolt Keep Right Hand 54mm	1
4	WK-OPK-RH	Radius One Piece Keep Right Hand 54mm	1
4	WK-OPK-LH	Radius One Piece Keep Left Hand 54mm	1





